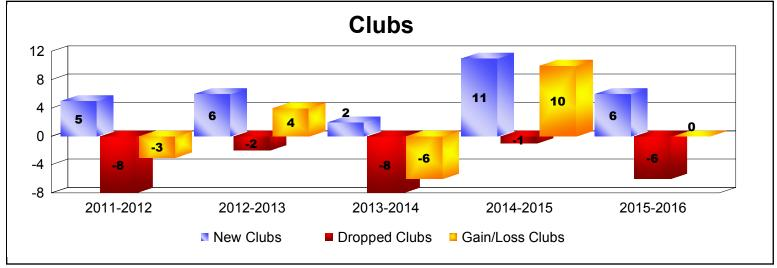
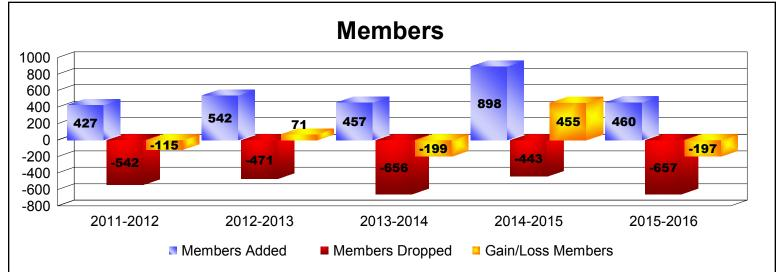
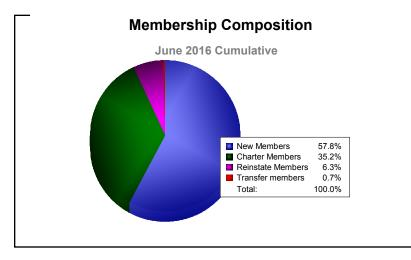
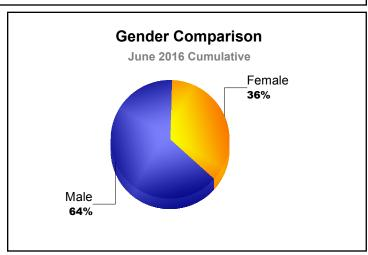
District 321B1 As of June 2016 Cumulative

Year	New Clubs	Dropped Clubs	Gain/ Loss Clubs	New Members	Charter Members	Reinstate Members	Transfer Members	Total Member Added	Total Members Dropped	Gain/ Loss Members
2011-2012	5	-8	-3	276	112	36	3	427	-542	-115
2012-2013	6	-2	4	322	141	65	14	542	-471	71
2013-2014	2	-8	-6	211	122	88	36	457	-656	-199
2014-2015	11	-1	10	569	293	25	11	898	-443	455
2015-2016	6	-6	0	266	162	29	3	460	-657	-197
Average	6	-5	1	329	166	49	13	557	-554	3









MBR0065 Page 1 of 1 9/15/2016 10:43:24AM